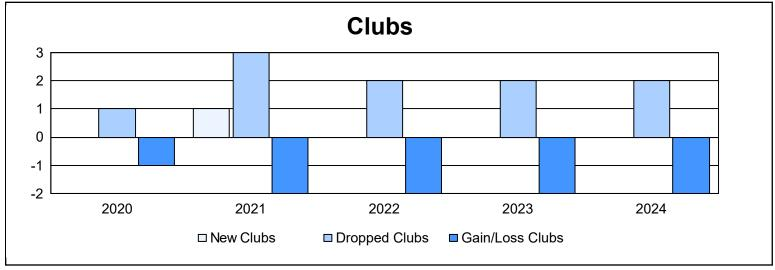
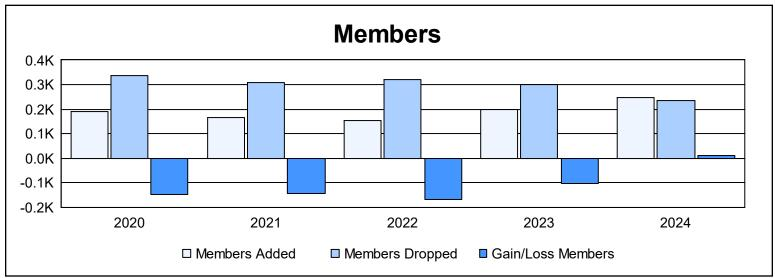
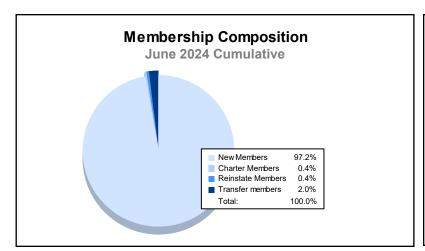
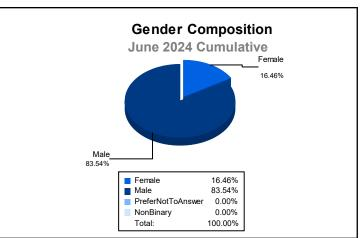
District 336 B As of June 2024 Cumulative

Year	New Clubs	Dropped Clubs	Gain/ Loss Clubs	New Members	Charter Members	Reinstate Members	Transfer Members	Total Member Added	Total Members Dropped	Gain/ Loss Members
2019-2020	0	1	-1	184	0	3	4	191	337	-146
2020-2021	1	3	-2	132	25	3	5	165	310	-145
2021-2022	0	2	-2	146	1	3	3	153	322	-169
2022-2023	0	2	-2	169	0	4	25	198	299	-101
2023-2024	0	2	-2	239	1	1	5	246	236	10
Average	0	2	-2	174	5	3	8	191	301	-110









MBR0065 Page 2 of 2 8/14/2024 5:23:21PM